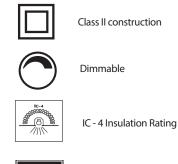


1

LDL90TRIWE

Tri-Colour LED Downlights Instruction Manual

Cat. No: LDL90TRIWE, LDL90TRIPS



IC - F Insulation Rating

Specifications

Cat. No.	LDL90TRIWE	LDL90TRIPS	
Fascia colour	White	Polished silver	
Nominal Supply Voltage	230 - 240V a.c. 50Hz		
Input Power	7W		
Power Factor	0.95		
Colour Rendering Index (CRI)	80+		
Beam Angle	105°		
Ambient test Temperature	ta: 25°C		
Ceiling Cut out size	Ø 90mm		
Fascia size	Ø113mm		
Depth into ceiling	61mm		
Lifespan (@25°C ambient free air)	35,000hrs		
Dimming	Yes (with trailing edge dimmer only)		
Insulation Rating	IC-4 & IC-F		
IP Rating	IP44*		
Length of Power Cord	1m		

*IP rating: Front face when installed as per instructions.

LIGHT COLOUR vs LUMENS OUTPUT

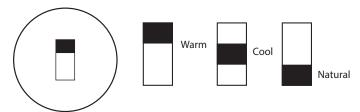
	LDL90TRIWE & LDL90TRIPS	
Colour Temperature	Lumens Output	Efficacy
3000K nominal	750lm	105lm/W
4000K nominal	850lm	120lm/W
5000K nominal	850lm	120lm/W

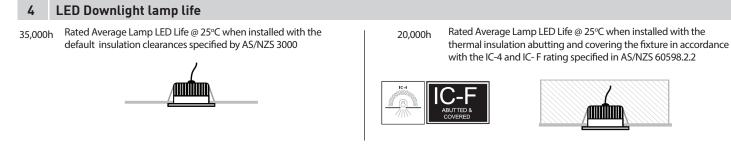
2 Installation

- 1. Cut out a hole in the ceiling. Refer to "Ceiling Cut out Size" in the specifications section for the cut out size.
- 2. Set the Colour temperature. (refer to next section)
- 3. Connect mains cable.
- 4. Remove clear plastic protective cover from switch.
- 5. Fold back spring clips and insert into cut out hole.

3 Colour temperature select

Set the selector switch in the desired colour temperature.





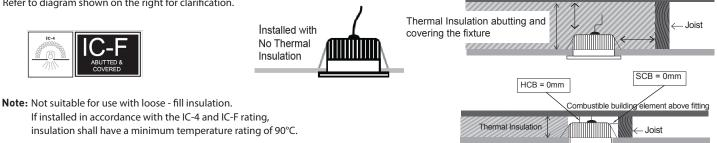
Note: This from of installation complies with the Wiring Rules AS/NZS 3000 requirement for recessed downlights, clause 4.5.2.3.1 (i).

5 **Insulation Rating**

This series of downlights has achieved an IC-4 and IC-F insulation rating in accordance with AS/NZS 60598.2.2.

A type IC-4 and IC-F luminaire can be installed with building insulation material that can safely be exposed continuously to temperatures up to 90°C. Such insulation can cover and abut the side of the luminaire.

Refer to diagram shown on the right for clarification.



insulation shall have a minimum temperature rating of 90°C.

No clearance is required from structural members and buildings elements. (SCB & HCB =

SCB - Side Clearance to Building element: Minimum distance between the side of the recessed luminaire and any building element.

HCB - Height Clearance to Building element: Minimum distance between the top of the recessed luminaire and any building element above it.

Dimming 6

This series of downlights are dimmable with trailing edge dimmers only. We recommend the following dimmers only.

	LDL90TRIWE, LDL90TRIPS	
Cat. No.	DOWNLIGHTS QTY PER DIMMER	DIMMING RANGE
Legrand EM400A3P, AR400A3P	12 max	1% - 95%
Legrand EM400A2P	12 max	9% - 90%
Legrand EM400T, AR400T	12 max	7% - 97%
HPM 400T	12 max	7% - 97%
Legrand EM250T	8 max	5% - 95%
HPM 250T	8 max	5% - 95%
HPM 700T	21 max	17% - 99%
HPM1000T	30 max	20% - 96%

Product Notes

1. This product must be installed and used as per these instructions. 2. An IP rating of IP44 is generally considered suitable for external walls with supplementary protection such as overhanging eaves. 3. This product has been designed to operate in ambient temperatures 0°C to 25°C, occasionally reaching 35°C. 4. This product contains no serviceable parts and no attempt should be made to repair this product. If the product is faulty it should be discarded. 5. This product is not suitable for installation in hazardous and/or corrosive areas. 6. This product is not suitable for marine environments such as areas subject to salt spray and/or mist. 7. Electrical installations periodically receive transient over voltages. This product has been designed to minimise the effect of such voltages on connected equipment. It may not give full protection for extreme over-voltage transients such as those resulting from a close lighting strike. 8. Extended exposure to UV rays (such as exposure to direct sunlight) may cause discolouration of this product. 9. The material in this product may vary in colour from batch to batch. Colour matching from one batch to another cannot be guaranteed. 10. Lamp life is an average figure only and may be reduced by frequent switching.11. HPM Legrand reserves the right to modify the specification of this product at any time. 12. This product utilises intellectual property in the form of registered designs, trademarks, and/or patents. Such intellectual property remains the property of Legrand in all cases.

Warrantv

Legrand warrants this product for a period of 3 years from the date of purchase.

These goods come with guarantees that cannot be excluded under the Australian and New Zealand Consumer Laws. You are entitled to a replacement or a refund for a major failure and for compensation for any other reasonably foreseeable loss or damage. You are also entitled to have the goods repaired if the goods fail to be of acceptable quality and the failure does not amount to a major failure.

See the Warranty card enclosed with this product for further details.

Customer Service

For all Customer Service and Technical Support please call Monday to Friday during business hours.

Legrand Australia 1300 369 777 www.hpm.com.au

www.hpm.co.nz ABN: 31 000 102 661

Legrand New Zealand

0800 476 009

08/201